# **Blickle**

### **LO-ALEV 200K-RI4**

Heavy duty welded steel swivel caster, with directional lock, heavy duty wheel with "Blickle EasyRoll" elastic solid rubber tires, with aluminum wheel center

EAN 4047526695637 ID 695635 Customs tariff number 87169090



#### rig: LO series

- solid welded steel construction, zinc-plated, blue-passivated, Cr6-free
- · double ball bearing in the swivel head
- four specially-shaped, hardened bearing seats for additional strength
- · bolted and secured welded central kingpin, extremely strong
- · swivel head seal with labyrinth design
- · grease nipple

#### Wheel: ALEV series

- tire: high-quality elastic solid rubber "Blickle EasyRoll" in smooth rolling quality, hardness 65 Shore A, color black
- · wheel center: die-cast aluminium

#### Other features:


- · high chemical resistance to many aggressive substances, except oils
- operating temperature: -5 °F to +175 °F, temporarily up to +210 °F, reduced load capacity over +140 °F

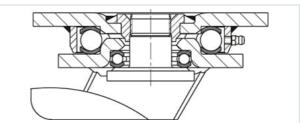
#### Technical data:

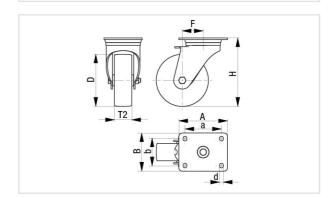
Wheel Ø (D)	0	200 mm
Wheel width	'n	50 mm
Load capacity at 4 km/h	<u> </u>	500 kg
Load capacity (static)	凸	1,250 kg
Bearing type	•	ball bearing
Total height (H)	Q	245 mm
Plate size		140 x 110 mm
Bolt hole spacing	ä	105 x 75–80 mm
Bolt hole Ø	4	11 mm
Offset (F)	ð	60 mm
Temperature resistance min		-20 °C
Temperature resistance max		80 °C
Tread and tyre hardness		65 Shore A
Unit weight	6	4.9 kg
Non-marking		×
Non-staining		×
Antistatic	<b>(</b> 7)	×
Electrically conductive	生	×
Corrosion-resistant		×
Heat-resistant	8	×
Tread hydrolysis-resistant		×
Suitable for autoclaves		×











19.05.2024 | www.blickle.ca 1/2

## **Product references**







19.05.2024 | www.blickle.ca 2/2