Blickle

L-PATH 200G

Pressed steel swivel castor, medium duty design, with top plate fitting Wheel, with thermoplastic polyurethane tread, with nylon wheel centre

EAN 4047526126674 ID 847022 Customs tariff number 87169090



rig: L series

- pressed steel, zinc-plated, blue-passivated, Cr6-free
- · double ball bearing in the swivel head
- strong central kingpin (from wheel Ø 150 mm)
- · swivel head seal
- minimum swivel head play and smooth rolling characteristic and increased service life due to the special dynamic Blickle riveting process

Wheel: PATH series

- tread: high-quality thermoplastic polyurethane (TPU), hardness 94 Shore A, color dark gray, non-marking, non-staining
- · wheel center: high-quality nylon 6, impact resistant, color silver gray


Other features:

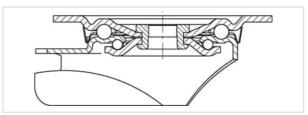
- · very high chemical resistance to many aggressive substances
- operating temperature: -15 °F to +160 °F, temporarily up to +195 °F, reduced load capacity over +95 °F

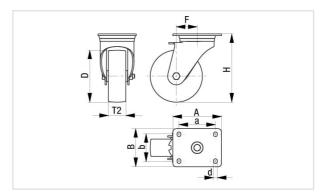
Technical data:

Wheel Ø (D)	0	200 mm
Wheel width	, [],	40 mm
Load capacity at 4 km/h	පී	400 kg
Load capacity (static)	පි	1,000 kg
Bearing type	•	plain bore
Total height (H)	Œ	235 mm
Plate size		140 x 110 mm
Bolt hole spacing	Ħ:	105 x 75–80 mm
Bolt hole Ø	7	11 mm
Offset (F)	₫	65 mm
Temperature resistance min		-25 °C
Temperature resistance max		70 °C
Tread and tyre hardness		94 Shore A
Unit weight	6	2.3 kg
Non-marking		✓
Non-staining		✓
Antistatic	<u>(†</u>)	×
Electrically conductive	4	×
Corrosion-resistant		×
Heat-resistant	Æ	×
Tread hydrolysis-resistant		×
Suitable for autoclaves		×
Suitable for machine washing		×









19.05.2024 | www.blickle.ca 1/2

Product references







19.05.2024 | www.blickle.ca 2/2